

## Open Banking – a quarterly report

### What can this report tell me?

This report is a good way for you to see how we're performing in Open Banking.

We'll usually publish it four times a year and it will help you to see:

- how long all of our online services are up or down (otherwise known as 'uptime' or 'downtime').
- how long all of our online services take to respond to each and every request.
- how frequently we have errors that mean that other websites or apps can't talk to our systems.

## Why do we publish this?

We do this, because both the European Banking Authority and the Financial Conduct Authority want to make sure that you're getting the best possible service – as do we. This means that each and every financial provider in Open Banking needs to publish the same types of data.

## How can I find out more about Open Banking?

To find out more about what we offer and how we're doing it, take a look at our Open Banking pages.

www.bankofscotland.co.uk/aboutonline/open-banking

If you're more interested in the technical side, take a look at the Open Banking Standard pages.

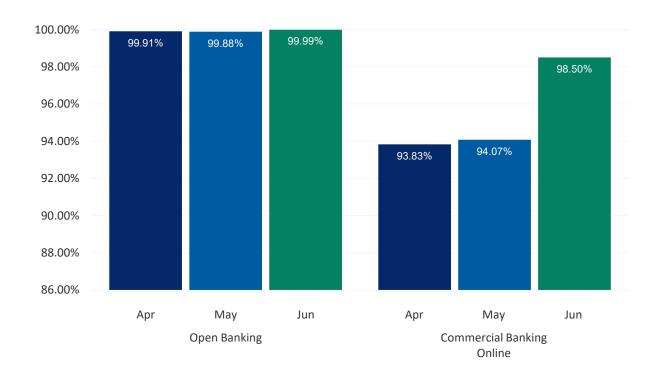
standards.openbanking.org.uk

# Service availability

## April - June 2021

We aim to be available all the time. But, from time to time, there might be some planned or unplanned downtime. The bar chart and figures below, show just how available we've been this quarter.

### How long our service has been available for (%)



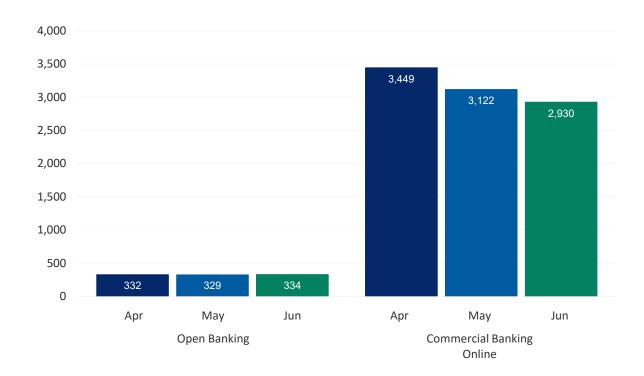
		Open Banking	Commercial Banking Online
	Availability	99.91%	93.83%
April	Planned downtime	17m	44h 25m
	Unplanned downtime	22m	0m
	Availability	99.88%	94.07%
May	Planned downtime	0m	44h 6m
	Unplanned downtime	52m	0m
	Availability	99.99%	98.50%
June	Planned downtime	3m	0m
	Unplanned downtime	0m	10h 48m

## Account information services

### April - June 2021

We like to measure how long it takes us to respond to each account information request. So, whatever information you're sharing, we will always track how fast we are. The bar chart and figures below, show just how quick we've been this quarter.

#### How long it's taken us to respond to account information requests (in milliseconds)



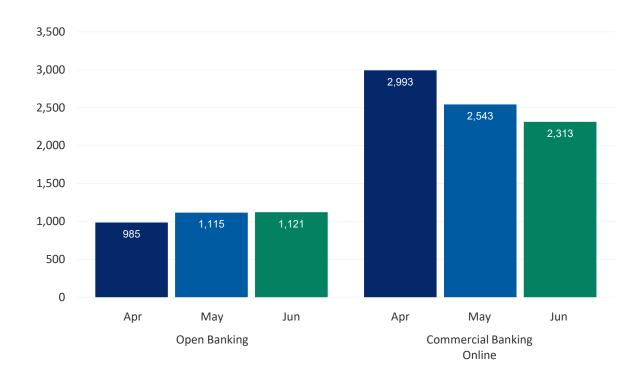
	Open Banking	Commercial Banking Online
April	332ms	3,449ms
May	329ms	3,122ms
June	334ms	2,930ms

# Payment services

### April - June 2021

We like to measure how long it takes us to respond to each payment request. So, whatever payment's being set up, we will always track how fast we are. The bar chart and figures below, show just how quick we've been this quarter.

#### How long it's taken us to respond to payment requests (in milliseconds)



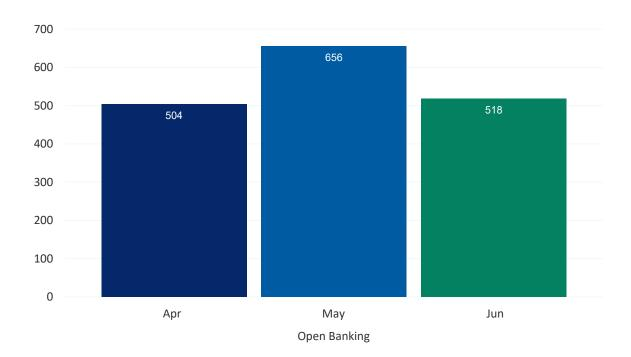
	Open Banking	Commercial Banking Online
April	985ms	2,993ms
May	1,115ms	2,543ms
June	1,121ms	2,313ms

# Funds checking services

## April - June 2021

We like to measure how long it takes us to respond to each funds checking request. So we will always track how fast we are. The bar chart and figures below, show just how quick we've been this quarter.

### How long it's taken us to respond to funds checking requests (in milliseconds)



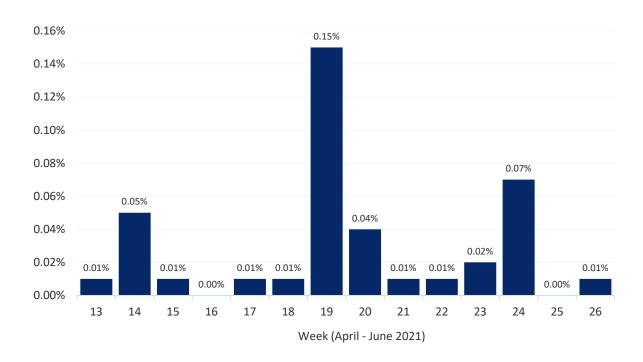
	Оре	en Banking
А	pril	504ms
N	lay	656ms
Ju	ine	518ms

## **Error rates**

### April - June 2021

Sometimes, when a website or app tries to talk to our systems, there may be a problem. If we can't provide them with an access point (also known as an 'API'), then the request will fail and we will report it as an error. The bar chart and figures below, show the error rates this quarter.

#### What our error rates have been (%)



Week	13	14	15	16	17	18	19	20	21	22	23	24	25	26
Rate (%)	0.01	0.05	0.01	0.00	0.01	0.01	0.15	0.04	0.01	0.01	0.02	0.07	0.00	0.01

